

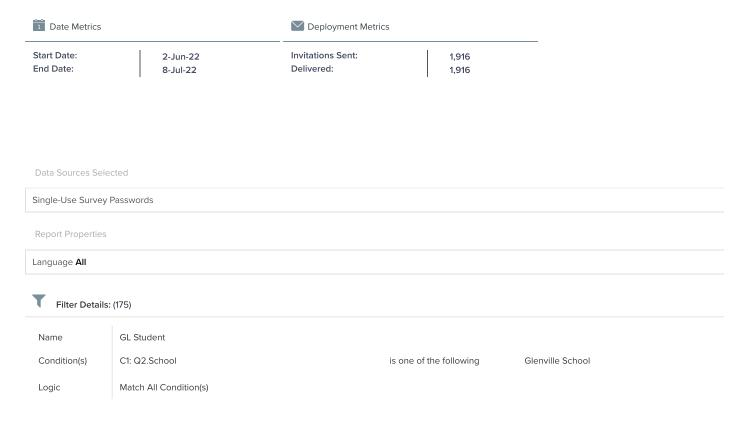
Glenville Elementary School

Grades 3-5

Spring 2022

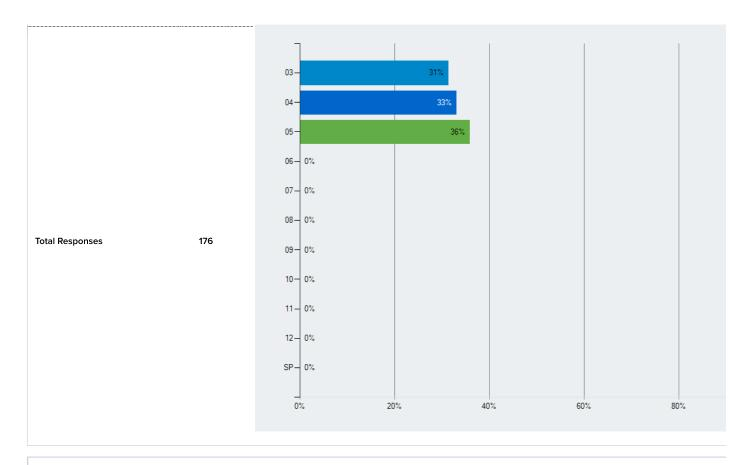
Student	School Belonging	School Safety	Valuing
Composite Scores	(Q4-7)	(Q8-12)	(Q13-16)
Glenville	68%	72%	70%

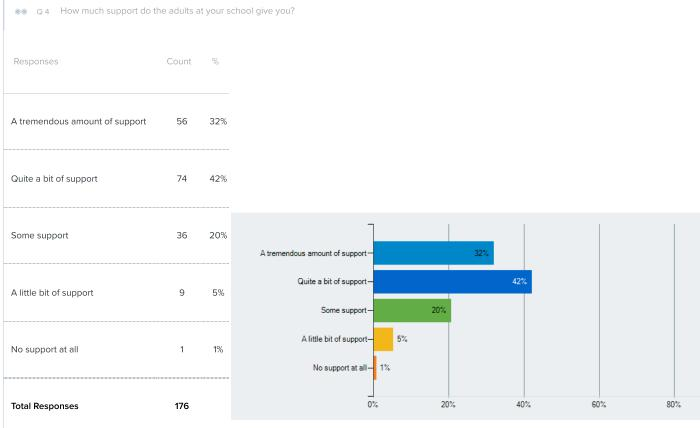
Survey Metrics



Advanced Frequency Report

Q3 Grade		
Responses	Count	%
03	55	31%
04	58	33%
05	63	36%
06	0	0%
07	0	0%
08	0	0%
09	0	0%
10	0	0%
11	0	0%
12	0	0%
SP	0	0%





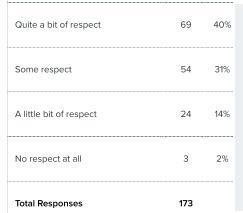
●● Q5 How well do people at y	our schoo	ol understand you as a person	?
Responses	Count	%	
Completely understand	44	25%	

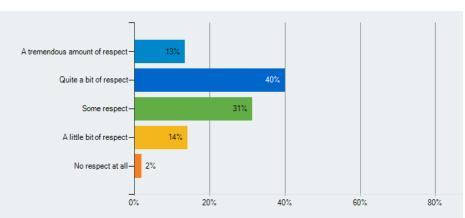
71	41%					
		Completely understand—	25%			
40	23%	Understand quite a bit—		41%		
16	9%	Understand somewhat —	23%			
4	2%	Understand a little— 9%				
		Do not understand at all—				
175		0%	20%	40%	60%	8
	16	16 9%	16 9% Understand somewhat — 4 2% Understand a little— Do not understand at all— 2%	16 9% Understand somewhat — 23% 4 2% Understand a little— 9% Do not understand at all— 2%	16 9% Understand somewhat— 4 2% Understand a little— Do not understand at all— 2%	16 9% Understand somewhat — 23% 4 2% Understand a little— 9% Do not understand at all— 2%



Responses Count %

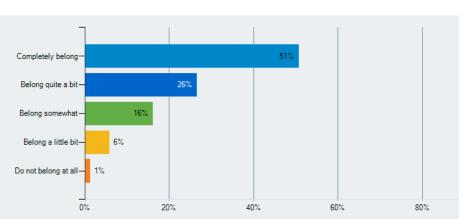
A tremendous amount of respect 23 13%





Q 7 Overall, how much do you feel like you belong at your school?

Responses	Count	%
Completely belong	88	51%
Belong quite a bit	46	26%
Belong somewhat	28	16%
Belong a little bit	10	6%
Do not belong at all	2	1%

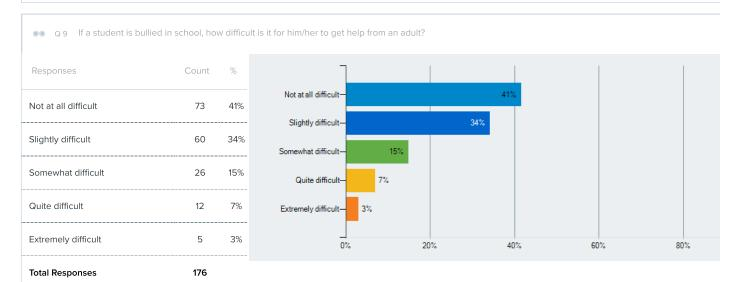


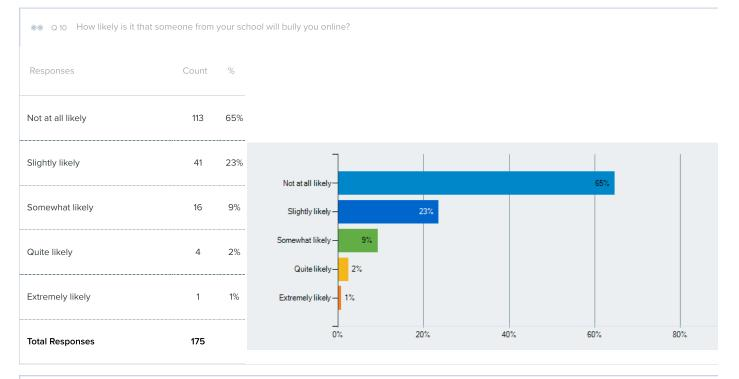
Total Responses 174

Q 8 How often are people disrespectful to others at your school?

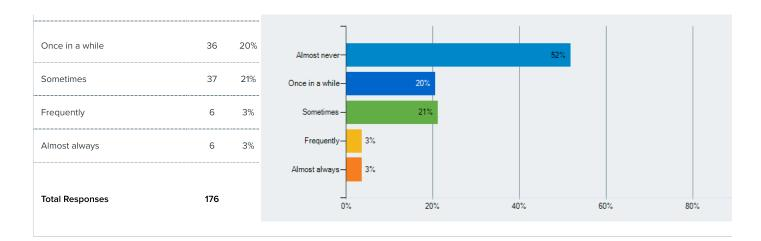
Responses	Count	%
Almost never	19	11%

Once in a while Sometimes Frequently	52 68 30	30% 39% 17%	Almost never— 11' Once in a while— Sometimes—	30%	39%		
Almost always Total Responses	7 176	4%	Almost always — 4%	17%	40%	60%	80%





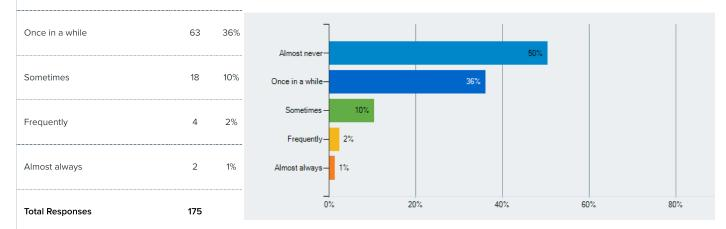
●● Q 11 How often do you w	orry about viol	ence at y	our school?
Responses	Count	%	
Almost never	91	52%	



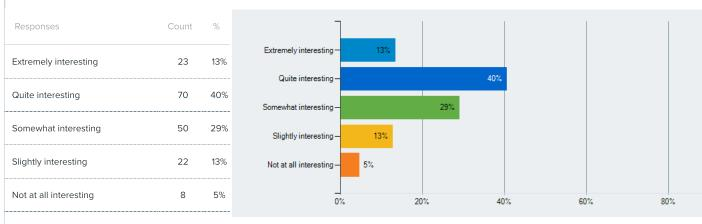


Responses Count %

Almost never 88 50%





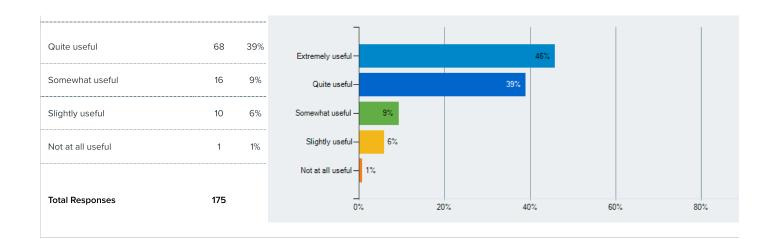


Total Responses 173

Q 14 How useful do you think school will be to you in the future?

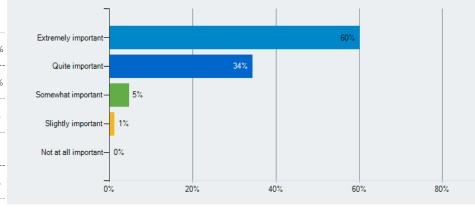
Responses Count %

Extremely useful 80 46%





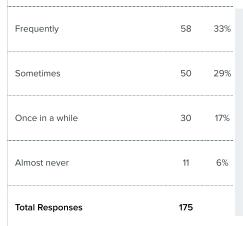
Responses	Count	%
Extremely important	105	60%
Quite important	60	34%
Somewhat important	8	5%
Slightly important	2	1%
Not at all important	0	0%

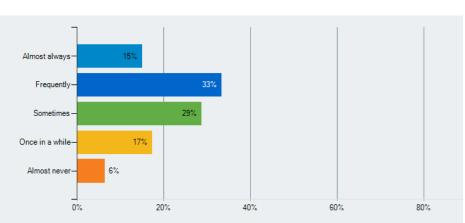


175 **Total Responses**

Q 16 How often do you use ideas from school in your daily life?

Responses Count





Almost always

 ${\sf A}$ Q 17 What is one thing that one of your teachers does that you want all of your teachers to do?

15%

26

Click here to read responses

Percentage values may exceed 100% because of rounding.